#### Vital Earth Resources

706 East Broadway, Gladewater, Texas 75647 (903) 845-2163 FAX: (903) 845-2262

## 2006 Crop Results

# Vitazyme on Broccoli

Researcher: Paul W. Syltie, Ph.D.

Location: Vital Earth Resources Research Greenhouse, Gladewater, Texas

Variety: Umpqua (open-pollinated) Planting date: October 26, 2006

Media: Vital Earth Ultra-Blend (pH 6.0, 200+ ppm N, 75 ppm P, 450 ppm K, 650 ppm Ca, 250 ppm Mg, 200 ppm S, plus B, Cu, Fe, Mn, and Zn)

Pot size: 8.5 cm x 8.5 cm x 8.0 cm deep

Experimental design: An evaluation of Vitazyme was made as it affects the germination and early development of broccoli. Seven replicates in a completely randomized design were grown in a greenhouse setting, with daytime temperatures of 60 to 75°F, and nighttime temperatures of 50 to 60°F. Watering was on an asneeded basis. Half of the 14 pots were treated and half left untreated as controls. Plant height and leaf area were measured to evaluate growth.

#### 1. Control

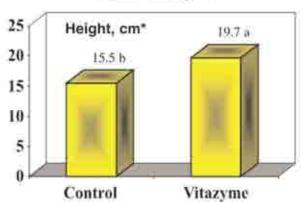
#### 2. Vitazyme

Fertilization: An equal amount of 13-13-13% N-P<sub>2</sub>O<sub>5</sub>-K<sub>2</sub>O granular fertilizer was sprinkled onto the top of each pot on November 10, once the plants were about one inch tall.

Vitazyme applications: 5 ml of a 0.1% solution applied to the seeds and soil after covering

<u>Growth results</u>: On November 24, 29 days after planting, plant height was measured from soil level to the greatest extension of the longest leaf. Leaf area was determined by measuring the length and width of the largest leaf, and calculating the approximate area by length x width x 0.80.

#### Plant Height



#### Increase in plant height: 27%

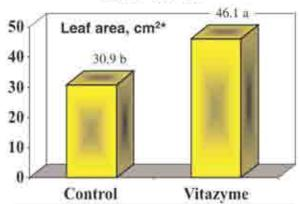
Main effects P = 0.0056\*\*\*

CV = 13.0%

LSD<sub>0.03</sub> - 2.7 cm

\*Means followed by the same letter are not significantly different at P=0.05.

#### Leaf Area



#### Increase in leaf area: 49%

Main effects P = 0.0062\*\*\*

CV = 22.2%

 $LSD_{mos} = 10.0 \text{ cm}^2$ 

\*Means followed by the same letter are not significantly different at P = 0.05.

П	Conclusions: This replicated study of broccoli seedlings shows that Vitazyme, applied at very low concen-
П	trations (only 5 ml of a 0.1% solution per plant) at seeding, produced substantial and highly significant plant
П	growth responses. Plant height was increased by 27%, and leaf area by 49%, with this single Vitazyme appli-
П	cation, showing that the product will produce larger and stronger broccoli transplants than untreated controls
П	over the same time period.
П	

#### Vital Earth Resources

706 East Broadway, Gladewater, Texas 75647 (903) 845-2163 FAX: (903) 845-2262

## 2003 Crop Results

# Vitazyme on Broccoli (Transplants)

Researcher, Paul W. Syltie, Ph.D.

Location: Vital Earth Resources Research Greenhouse, Gladewater, Texas

Variety: De Cisco Soil type: Vital Earth fine ultra blend potting mix

Planting date: February 3, 2003

Experimental design: Two flats of 20 pots each (3.5 x 3.5 x 3.5 inches) were planted with three broccoli seeds per pot — thinned to one plant — and grown in a greenhouse at about 55° to 80°F. One flat was treated with Vitazyme and the other flat was left untreated.

#### 1. Control

#### 2. Vitazyme

Fertilization: Each pot received 0.5 gram of 13-13-13 N-P<sub>2</sub>O<sub>5</sub>-K<sub>2</sub>O (+ micronutrients) pelleted, timed release fertilizer, equal to about 30 lb/acre of nitrogen, at planting to the pot surface.

<u>Vitazyme treatment</u>: For Treatment 2, each pot received 25 ml of a 0.1% Vitazyme solution after planting. <u>Measurement date</u>: March 16, 2003, 41 days after planting

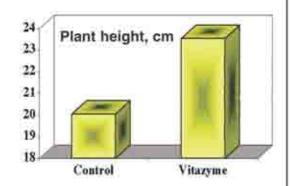
**Growth results**: Each plant was measured on March 16 for plant height and leaf width, and the results were analyzed as a completely randomized one-way design using CoHort software.

#### Plant Height

The leaves were extended, and the distance from the soil level to the tip of the longest leaf was measured.

Treatment	Plant height*	Height change cm
1. Control	20.05 b	
2. Vitazyme	23.53 a	3.48 (+17%)

<sup>\*</sup>Means followed by the same letter are not significantly different at P=0.01 according to the Tukey-Kramer Test. LSD<sub>0.1</sub>=2.18 cm.



### Plant height increase: 17%

#### 8.0 7.5 7.0 6.5 6.0 5.5 5.0 Control Vitazyme

#### Leaf Width

The width of the widest leaf was measured for each plant.

Treatment	Leaf width*	Width change
<ol> <li>Control</li> </ol>	6.39	-
<ol><li>Vitazyme</li></ol>	7.71	1.32 (+21%)

\*Means followed by the same letter are not significantly different at P=0.0001 according to the Tukey-Kramer Test. LSD<sub>0.1</sub>=0.51 cm.

Leaf width increase: 21%

#### Plant Height : Leaf Width

Control: 20.05 cm/6.39 cm = 3.14 Vitazyme: 23.53 cm/7.71 cm = 3.05

<u>Conclusions</u>: In this greenhouse experiment evaluating the effect of Vitazyme on broccoli transplants, Vitazyme significantly increased plant height (by 17%) and especially leaf width (by 21%), giving a more leaf-dense plant canopy as evidenced by a lower plant height: leaf width ratio than the control: 3.05 versus 3.14. This improved ratio is favorable for transplants and represents a stronger plant; this occurred in spite a taller plant with Vitazyme. Also noted at measurement time was a greater leaf chlorophyll development for the Vitazyme treated plants.

#### Vital Earth Resources

706 East Broadway, Gladewater, Texas 75647 (903) 845-2163 FAX: (903) 845-2262

## 2000 Crop Results

# Vitazyme on Broccoli

Grower. Gene Jackson Farms (Duda Farms), Jerry Benson, agronomist

Location: Maxwell Ranch, Ventura County, CA Variety: unknown

Planting date: January 10, 2000 (seeds) Plot location: Block 40, Row 9

Planting rate: one seed every 5 inches on 40-inch beds

<u>Experimental design</u>: A 20-foot section of row of a broccoli field was treated with Vitazyme three times during the growing season. Near that was a 20-foot section of Vitazyme plus liquid fish. Untreated plants alongside the treated rows served as controls.

1. Control

2. Vitazyme

3. Vitazyme + fish

Fertilizer treatments: proprietary

Fish treatment: 10 gal/acre of actual fish, diluted 10:1, applied three times with Vitazyme (see below)

<u>Vitazyme application</u>: Vitazyme was applied three times to the leaves and soil at 13 oz/acre: January 12 (2 days after planting), February 29 (48 days after planting), and March 23 (71 days after planting).

Pesticide treatments: proprietary

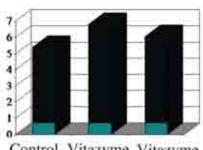
Harvest date: April 13 (92 days after planting). The projected harvest date had been April 3.

<u>Results</u>: Ten representative heads were cut for weighing in each treated and control row with the guidance of the agronomist. Head diameter was also measured.

### Head Diameter

Treatment	Diameter, inches	Change
Control	5.40	125
Vitazyme	6.80	1.40 (+26%)
Vitazyme + Fi	ish 6.05	0.65 (+12%)

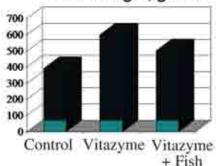
Head diameter, in



Control Vitazyme Vitazyme + Fish

Head diameter increase: 26%

#### Head Weight, grams



## Head Weight

Treatment	Weight, grams	Change
Control	391.9	
Vitazyme	600.6	208.7 (+53%)
Vitazyme + Fish	501.6	109.7 (+28%)

Head weight increase: 53%

### Income

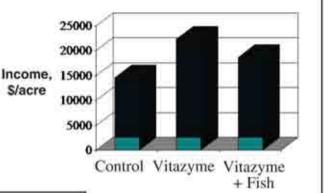
 Treatment
 Income, \$/acre\*
 Change

 Control
 14,547.98
 - 

 Vitazyme
 22,303.03
 (+) 7,755.05

 Vitazyme + Fish
 18,627.60
 (+) 4,079.62

\* Based on the value of broccoli as purchased by major stores in early May, 2000, for resale in eastern Texas: \$0.5375/lb.



### Income increase: \$7,755.05/acre

<u>Conclusions</u>: Vitazyme alone increased yield over the control by 53%, and gave a considerably greater increase than the fish plus Vitazyme. Heads were biggest with Vitazyme alone, one head being 1,123 grams (2.47 lb) and 8.0 inches in diameter. The fish caused some leaf spotting, but the spotting did not influence the yield of the affected plants. The increased income from the three Vitazyme applications was \$7,755.05/acre, an incredibly good return from a very small investment. Since larger heads are produced with Seaweed, it is possible for the grower to cut the growing cycle shorter to get the desired head size.